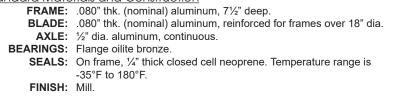
MODEL 389

Page 1

Standard Materials and Construction



<u>Options</u>

Counter balance - mounted to blade or installed on extended shaft.

<u>Notes</u>

1. ¹/₄" nominal deduction will be made to the opening size given.

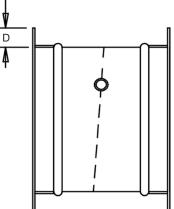
Maximum Size

36" O.D.

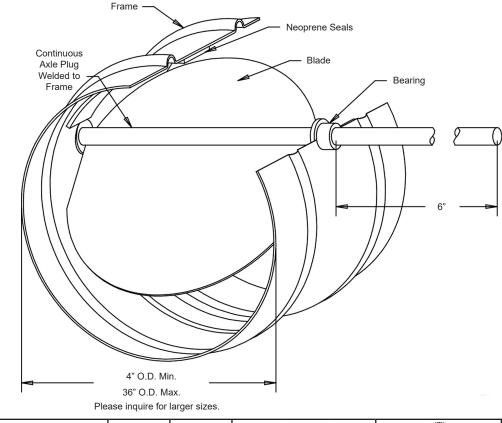
- 2. Please contact the factory for damper sizes larger than 36" diameter.
- 3. When ordering a counter balance, please specify type: assist or resist opening.
- Damper sizes of 12" dia. and less shall have a counter balance located on an extended shaft only.
- To calculate approximate shipping weight (lbs./in.), use following formula: Damper Circumference (Diameter [in.] × 3.141) × 0.5

Damper Sizes Minimum Size

4" O.D.



Equal leg angles are available. They are welded to frames at intermittent spacing and caulked between welds. Flange Height "D" varies with damper diameter.



Item #	Qty	Damper Size O.D.	Assist	Resist	Domorika			ANTONIAL AS
			Counter Balance		Remarks		Union Made	
Arch. / Eng.:			EDR:		ECN:		Job:	
Contractor:								
Project:			Date:		DWN:		DWG:	



In the interest of product development, Arrow United reserves the right to make changes without notice. 450 Riverside Dr • Wyalusing PA, 18853 • Phone 570-746-1888 • Fax 570-746-9286 AUI-05-03-03